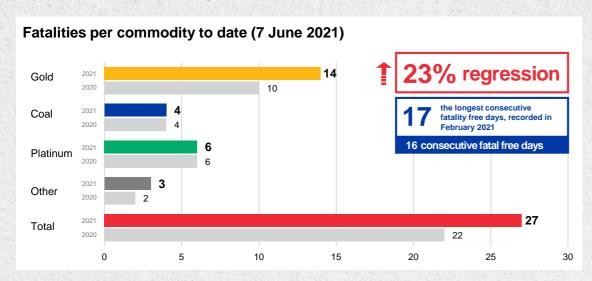
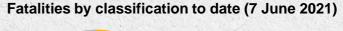
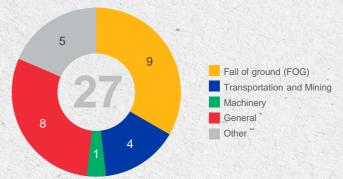
SAFETY DASHBOARD: FATALITIES

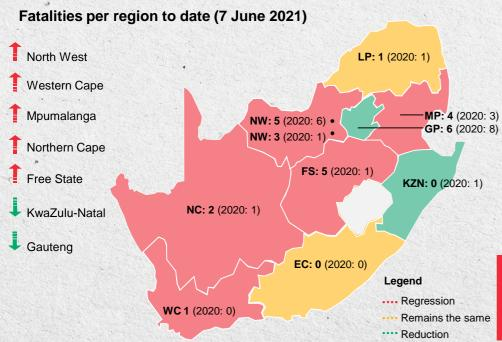




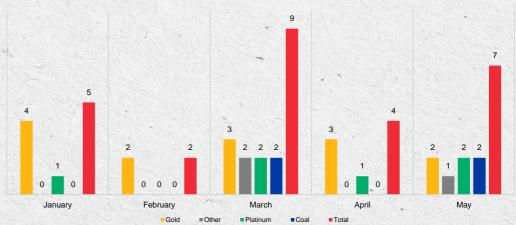




*Struck by, Falling in, Drowning, Rolling Rock, Inundation, Mudrush, Burning and Scalding



Monthly fatalities per commodity for 2021



FATALITIES
AS AT 7 JUNE 2021 (2020: 22)

^{**} Electricity, Fires, Explosives, Heat Exhaustion, Miscellaneous and Conveyancing

SAFETY DASHBOARD: INJURIES



